




Full LED Lighting

The iconic round LED headlight of the NEO SPORTS CAFÉ features metallic styling. All lights including indicator are LED.



SHOWA Upside-Down (USD) Forks

The tough-looking SHOWA Upside-Down (USD) forks is the basic of CB250's agile handling.



Full Digital LCD Meter

An all-Digital Liquid Crystal Display (LCD) Meter convey to the rider a wealth of functional for a more enjoyable ride.



Adjustable Rear Suspension

A spring preload adjuster is provided to cater to the changes in different riding load.



Large Fuel Tank

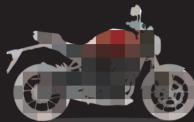
10.1ℓ fuel tank with fuel consumption of 33.3KM/ℓ*, delivers a range of over 320KM.
*World Motorcycle Test Cycle (WMTC) mode.

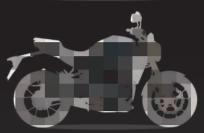


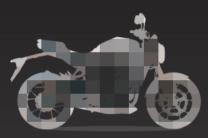
Anti-Lock Brake System (ABS)

It comes with Anti-Lock Brake System (ABS) which maintains smooth control in wet or dry condition.









*Colours and photos may vary from the actual product.

SPECIFICATIONS

ENGINE AND FUEL SYSTEM	
Engine Type	Liquid-cooled, 4 stroke, DOHC
Displacement	250 cm ³
Bore x Stroke	76.0 mm x 55.0 mm
Compression Ratio	10.7 : 1
Max. Power	20.3 kW @ 9,000 rpm
Max. Torque	23.3 N.m @ 8,000 rpm
Engine Oil Capacity	1.8 ℓ
Carburation	PGM-FI
TRANSMISSION	
Clutch Type	Manual Clutch, Wet Multiplate Type
Transmission Type	6 Speed, Mechanical (Chain drive)

DIMENSION AND WEIGHT	
Dimensions (L x W x H)	2,020 mm x 805 mm x 1,050 mm
Wheelbase	1,355 mm
Caster Angle	24°
Trail	93 mm
Seat Height	800 mm
Ground Clearance	150 mm
Kerb Weight	145 kg
Fuel Tank Capacity	10.1 ℓ
SUSPENSION	
Suspension Type	Front: 37mm, SHOWA Upside-Down (USD) Forks
	Rear: SHOWA Monoshock damper, Pro-Link swingarm

WHEELS AND BRAKE	
Rim Size	Front: 17M/C X MT 3.00
	Rear: 17M/C X MT 4.00
Tyres	Front: 110/70R17M/C 54H (Tubeless)
	Rear: 150/60R17M/C 66H (Tubeless)
Brakes Type	Front: Hydraulic Disc, ABS
	Rear: Hydraulic Disc, ABS
COLOUR VARIANT	
CANDY CHROMSPHERE RED	GRAPHITE BLACK
MAT CRYPTON SILVER METALLIC	

The destination for riders Honda BigWing

Meet the various models of Honda BigBike And the world-class experience that can be yours at **Honda BigWing**, "The destination for riders."

All specifications are provisional and subject to change without notice.

- Please note that the figures provided are results obtained by Honda under standardised testing conditions prescribed by WMTC. Tests are conducted on a rolling road using a standard version of the vehicle with only one rider and no additional optional equipment. Actual fuel consumption may vary depending on how you ride, how you maintain your vehicle, weather, road conditions, tyre pressure, installatio of accessories, cargo, rider and passenger
- These models come with a 2 year or 20,000km manufacturing warranty (whichever comes first).

Toll Free Line 1800 883993

Monday – Friday (9am – 5pm) Close on public holidays https://hondabigbike.com.my

Honda Motorcycle Malaysia
hondamotorcycle.my

© 012-499 3991

AUTHORISED DEALER STAMP